MUNCY

Features

FREESTANDING TUB FILLER

Solid brass consturction Euro-motion ceramic disc 40 mm valve cartridge 9.25 gallons (35 liters) per minute spout maximum flow rate 3/4" braided hot and cold supply lines (with 1/2" adapters) 37.26" (94.7 cm) tub spout height at outlet 8.73" (22.2 cm) tub spout reach (center-center) Contemporary handshower design of brass construction Floor mounting bracket with integral base and escutcheon ADA Compliant (Handles Only) 1.8 GPM (6.8 LPM) Max, Handshower Only

3290-4261

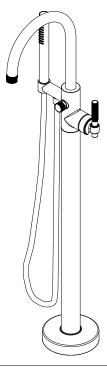


Codes / Standards Compliance

Meets or exceeds the following at date of manufacture:

ASME A112.18.1/CSA B125.1 IAMPO/cUPC ADA & ICC/ANSI A117.1 (Handle Only) Energy Policy Act of 1991 California Energy Commission
ASME A112.18.3 (Back Flow)
All applicable US Federal and State material regulations

Other: This product is NOT watersense certified

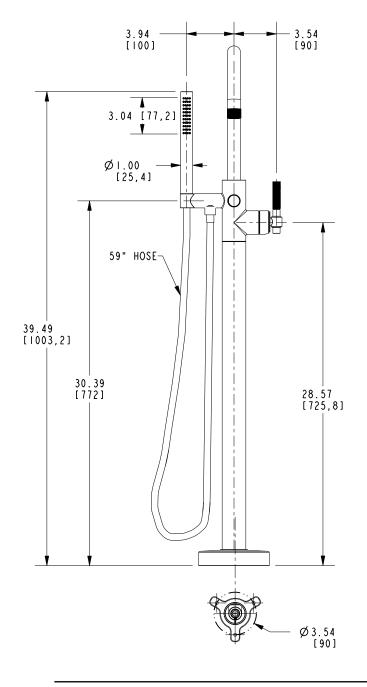


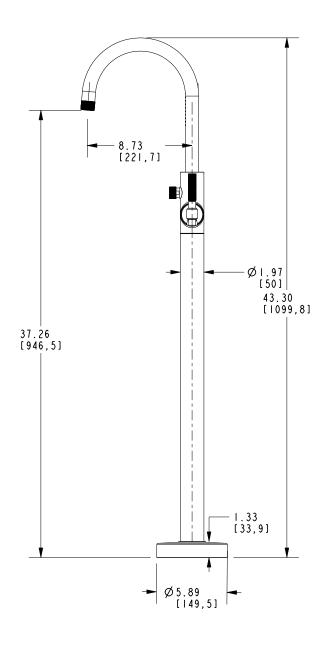
ACCESSORY OPTIONAL	
System Element	Water Supply Rough
Description	Freestanding Tub Fill Rough Kit (Floor Mount)
Inlet/Outlet Size	3/4" NPT / 3/4" NPT
Part Number	1-339
Image	

3290-4261

PRODUCT DIMENSIONS (Units are in inches)

Product Dimensions are provided for reference only. For specific product installation guidelines, please reference the Installation Instructions of the product being installed.





FREESTANDING TUB FILLER 3290-4261

NEWPORT BRASS.

Flawless Beauty. From Faucet to Finish.