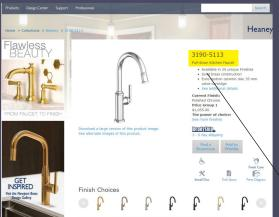
NEWPORT BRASS

Custom Split Finish Program

For products not included in the Standard Split Finish Program, Newport Brass's Custom Split Finish Program allows for multiple finishes on most Newport Brass products.

Visit www.newportbrass.com/products/finishes/custom-split-finish-program.aspx for information on the Custom Split Finish Program.



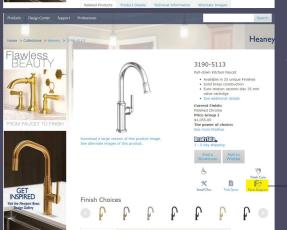
Step 1

Select the product to customize

Add the /SP suffix to the base part number when ordering a custom split finish. As an example, the part number for the Heaney faucet would be 3190-5113/SP.



3190-5113
Pull-down Kitchen Faucet



Step 2

Print the parts diagram

The Parts Diagram is located on the product detail page of the newportbrass.com website.





Ste

Step 3

Designate finish

Using a highlighter, designate the secondary or accented components on the Parts Diagram. The components that are not highlighted will receive the primary or base finish.



Step 4

Submit Order

Email the highlighted Parts Diagram and Purchase Order to **orderdesk1@brasstech.com.** EDI orders can not be accepted. Customer will be notified if the custom configuration is not manufacturable.

KITCHEN PULL DOWN











Standard Split Finish Program*


Popular styles are shown below.

Visit www.newportbrass.com/products/finishes/split-finishes.aspx for a complete list of faucets available in the Standard Split Finish Program.

How To Order

First, select the model of choice and the preferred finish combination.

Next, email the order to **orderdesk1@brasstech.com** using part number nomenclature. (Base Part Number/Primary Finish X Accent Finish).



Terms and Conditions

Split Finish products are priced at the higher of the two selected finish price groups. Because each product is made-to-order, orders are non-cancellable and non-returnable. Finally, the warranty on Split Finish fixtures is the shorter of the two finish warranties selected.

3190-5113/56X04